

# **Technical data sheet**

Spring-return actuator for fire and smoke dampers 90° in ventilation and airconditioning systems

- Torque motor 18 Nm / 12 Nm
- Nominal voltage AC 230 V
- Control Open/close
- Mechanical interface Form fit 12x12 mm, continuous hollow shaft



# **Technical data**

Electrical data	Nominal voltage	AC 230 V
	Nominal voltage frequency	50/60 Hz
	Nominal voltage range	AC 198264 V
	Power consumption in operation	8 W
	Power consumption in rest position	3 W
	Power consumption for wire sizing	12.5 VA
	Power consumption for wire sizing note	Imax 8.3 A @ 5 ms
	Auxiliary switch	2 x SPDT
	Switching capacity auxiliary switch	1 mA6 A (3 A inductive), DC 5 VAC 250 V (II, reinforced insulation)
	Switching points auxiliary switch	5° / 80°
	Connection supply / control	Cable 5 m, 2 x 0.75 mm <sup>2</sup> (halogen-free)
	Connection auxiliary switch	Cable 5 m, 6 x 0.75 mm <sup>2</sup> (halogen-free)
Functional data	Torque motor	18 Nm
	Torque fail-safe	12 Nm
	Direction of motion motor	selectable by mounting L/R
	Manual override	with position stop
	Angle of rotation	Max. 95°
	Running time motor	<120 s / 90°
	Running time fail-safe	16 s @ 20°C
	Sound power level, motor	45 dB(A)
	Sound power level, fail-safe	63 dB(A)
	Mechanical interface	Form fit 12x12 mm, continuous hollow shaft
	Position indication	Mechanical, with pointer
	Service life	Min. 60'000 safety positions
Safety data	Protection class IEC/EN	II, reinforced insulation
	Protection class auxiliary switch IEC/EN	II, reinforced insulation
	Degree of protection IEC/EN	IP54
		IP protection in all mounting positions
	EMC	CE according to 2014/30/EU
	Low voltage directive	CE according to 2014/35/EU
	Certification IEC/EN	IEC/EN 60730-1 and IEC/EN 60730-2-14
	Type of action	Type 1.AA.B
	Rated impulse voltage supply / control	4 kV
	Pollution degree	3
	Ambient humidity	Max. 95% RH, non-condensing
	Ambient temperature normal operation	-3050°C
	Ambient temperature safety operation	The safety position will be attained up to max. 75°C
	Storage temperature	-4050°C [-40122°F]
	Servicing	maintenance-free



Technical data sheet

BF230-2/500

Weight	Weight 3.6 kg	
weight		
Safety notes		
Â	<ul> <li>The device must not be used outside the specified field of application, especially not in or in any other airborne means of transport.</li> <li>Caution: Power supply voltage!</li> <li>The actuator is adapted and installed on the fire and smoke damper by the damper manufacturer. For this reason, the actuator is only supplied directly to safety damper manufacturers. The manufacturer then bears full responsibility for the proper function the damper.</li> <li>The two switches integrated in the actuator are to be operated either on power supply or at safety extra-low voltage. The combination power supply voltage/safety extra-low is not permitted.</li> <li>The device may only be opened at the manufacturer's site. It does not contain any part can be replaced or repaired by the user.</li> <li>The device contains electrical and electronic components and must not be disposed of household refuse. All locally valid regulations and requirements must be observed.</li> </ul>	
Product features		
Mode of operation	The actuator moves the damper to the operating position at the same time as tensioning the return spring. The damper is turned back to the safety position by spring energy when the supply voltage is interrupted.	
Manual override	Without power supply, the actuator can be operated manually and fixed in any required position. It can be unlocked manually or automatically by applying the supply voltage.	
Signalling	Two microswitches with fixed settings are installed in the actuator for indicating the damper end positions. The electrical contacts of these microswitches are equipped with a gold/silver coating that permits integration both in circuits with low currents (mA range) and in ones with larger-sized currents (A range) in accordance with the specifications in the data sheet. It should be noted with this application however that the contacts can no longer be used in the milliampere range after larger currents have been applied to them, even if this has taken place only once.	
	The position of the damper blade can be read off on a mechanical position indication.	
Standards / Regulations	The design of the actuator is based on the specific requirements from the European standards:	
	- EN 15650 Ventilation for buildings – Fire dampers	
	- EN 1366-2 Fire resistance tests on service installations	
	(Part 2: Fire dampers) - EN 13501-3 Fire classification of construction products and building elements	
	(Part 3: Classification using data from fire resistance tests on products and elements used in building service installations: fire resisting ducts and fire dampers)	
Recommendation for application	The regular operational check (open/close control of the fire damper) enhances the safety of people, animals, property and the environment. Unless other requirements are stipulated – e.g. in the damper manufacturer's operating instructions – Belimo recommends the performance of a monthly operational check. Fire damper actuators from Belimo are designed in accordance with service life specifications contained in the technical data sheet for regular operational checks. Notes for regular operational checks can be found in the European Product Standard fo Fire Dampers (EN 15650) under "Maintenance information".	
Delivery notes	Incl. Hand crank, Pointer, Protective bag, Form fit insert 12/10 mm	
Accessories		
Electrical accessories	Description Type	

ectrical accessories	Description	Туре	
	Communication and power supply unit for fire damper actuators 230 V	BKN230-MOD	
	Auxiliary switch 2 x SPDT cable length 5 m	SN2-C7/500	
	Cable set with plug 0.5 m for communication and power supply unit	ZST-BS	



**Technical data sheet** 

BF230-2/500

Mechanical accessories	Description	Туре
	Bracket for SN2-C7 for BF	ZSN-BF
	Adapter, for form fit 12 mm on round shaft 18 mm, L = 33 mm	ZA18-BF
	Adapter, for form fit with clamp for round shaft 1020 mm / square	ZK-BF
	1016 mm	
	Pointer 12x12 mm	ZZ12-B
	Hand crank 40 mm	ZK1-B
	Hand crank 70 mm	ZK2-B
	Protective bag with wire, Multipack 100 pcs.	ZSD-B.1

## **Electrical installation**



### Caution: Power supply voltage!

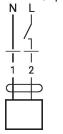
Parallel connection of other actuators possible. Observe the performance data.

### Wire colours:

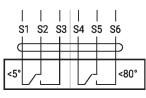
1 = blue 2 = brown S1 = violet S2 = red S3 = white S4 = orange S5 = pink S6 = grey

### Wiring diagrams

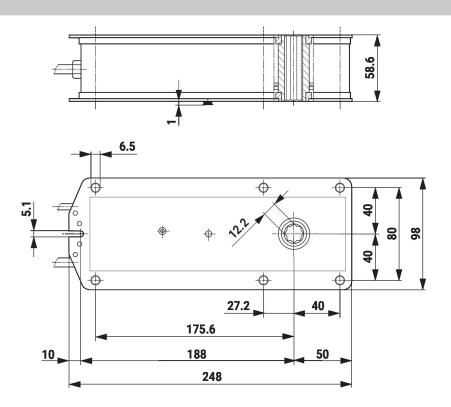
AC 230 V, open/close



Auxiliary switch



# Dimensions



# SALES CONTACT



www.airmax-hvac.com



080-614-4944, 063-268-8080



@airmax (Line Official)



windcontrol.info@gmail.com

